## CO-OPERATIVE ARTS AND SCIENCE COLLEGE, MADAYI Re-Accreditation Cycle 2

## **Student Satisfaction Survey**

on over all institutional performance 2020-2021



Criterion II

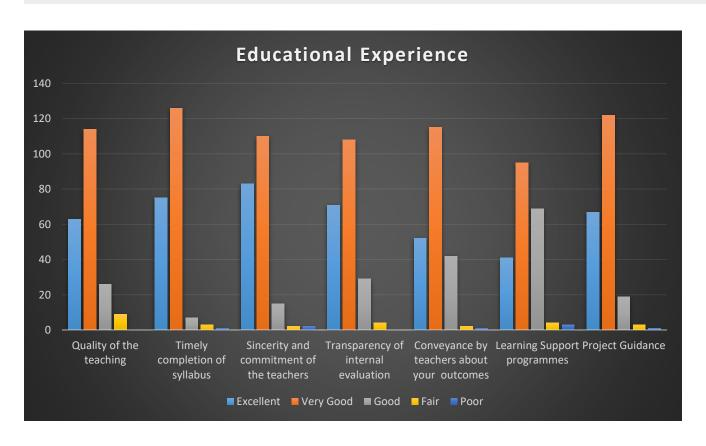
Teaching – Learning and Evaluation

Key Indicator - 2.7.1

## **Questions and Responses**

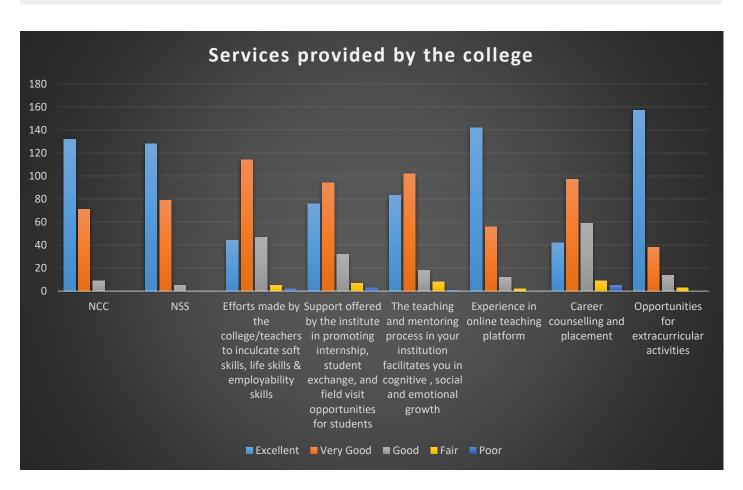
**PART A: Educational Experience:** 

•					
	Excellent	Very Good	Good	Fair	Poor
Quality of the teaching	63	114	26	9	0
Timely completion of syllabus	<b>75</b>	126	7	3	1
Sincerity and commitment of the teachers	83	110	15	2	2
Transparency of internal evaluation	71	108	29	4	0
Conveyance by teachers about your expected competencies, course outcomes and programme outcomes	52	115	42	2	1
Learning Support programmes	41	95	69	4	3
Project Guidance	<b>67</b>	122	19	3	1



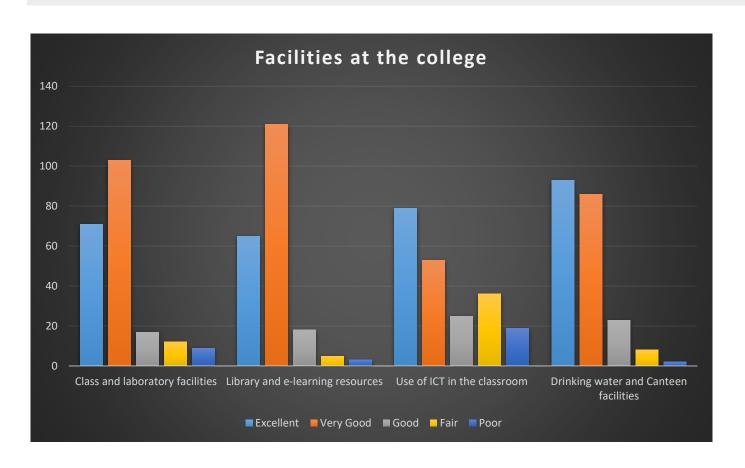
Part B: Services provided by the college:

	Excellent	Very good	Good	Fair	Poor
NCC	132	71	9	0	0
NSS	128	<b>79</b>	5	0	0
Efforts made by the college/teachers to inculcate soft skills, life skills and employability skills to make you ready for the world of work	44	114	47	5	2
Support offered by the institute in promoting internship, student exchange, and field visit opportunities for students	<b>76</b>	94	32	7	3
The teaching and mentoring process in your institution facilitates you in cognitive, social and emotional growth	83	102	18	8	1
Experience in online teaching platform (Google meet, Google classroom, Whatsapp etc.)	142	56	12	2	0
Career counselling and placement.	42	<b>97</b>	<b>59</b>	9	5
Opportunities for extracurricular activities(arts,sports etc.)	157	38	14	3	0



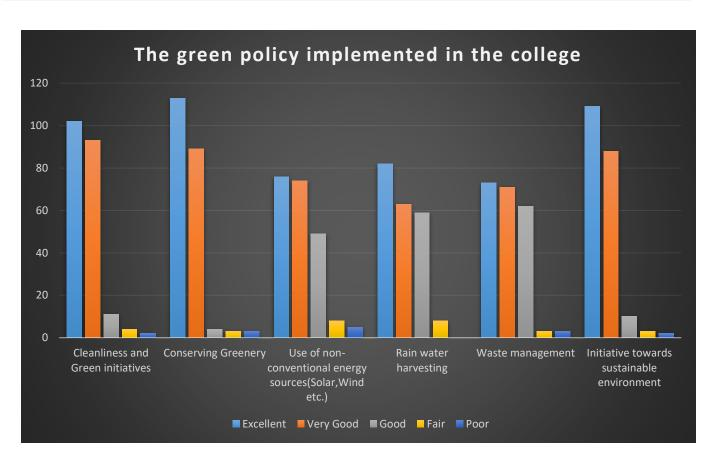
**PART C: Facilities at the college:** 

Excellent	Very good	Good	Fair	Poor
71	103	17	12	9
65	121	18	5	3
79	53	25	36	19
93	86	23	8	2
	71 65 79	<ul> <li>71 103</li> <li>65 121</li> <li>79 53</li> </ul>	71 103 17 65 121 18 79 53 25	71 103 17 12 65 121 18 5 79 53 25 36



PART D: The green policy implemented in the college:

	Excellent	Very good	Good	Fair	Poor
Cleanliness and Green initiatives	102	93	11	4	2
Conserving Greenery	113	89	4	3	3
Use of non-conventional energy sources(Solar,Wind etc.)	76	74	49	8	5
Rain water harvesting	82	63	59	8	0
Waste management	73	71	62	3	3
Initiative towards sustainable environment	109	88	10	3	2



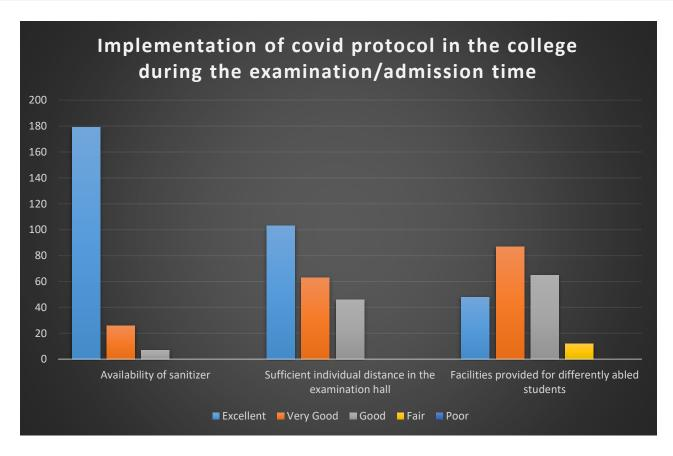
**PART E: Availability of staff:** 

	Excellent	Very good	Good	Fair	Poor
Access to teaching faculty	154	36	22	0	0
Availability and access to Principal	135	58	19	0	0
Involvement of office staffs in administrative issues you face	127	62	21	2	0



PART F: Implementation of covid protocol in the college during the examination/admission time

	Excellent	Very good	Good	Fair	Poor
Availability of sanitizer	179	26	7	0	0
Sufficient individual distance in the examination hall	163	46	3	0	0
Facilities provided for differently abled students	173	37	2	0	0



**PART G: Overall Evaluation:** 

	Very satisfied	Satisfied	Neutral	Dissatisfied	Very dissatisfied
Overall quality of teaching-learning process in your institute	88	85	39	0	0
How satisfied are you with the overall infra structure of the college?	0	51	105	56	0
How useful are the various services provided by the college Management?	0	60	94	58	0

